NARDINI Toilet Suite Close Coupled

The Harmony sanitaryware range will deliver the perfect solution for your bathroom

PRODUCT CODE HARMONY10000

FEATURES

Rim Configuration Box Rim

Waste Outlet S Trap

Inlet Bottom inlet on Right of Cistern

Seat Soft-Close

Colour White

Material Vitreous China Pan & Cistern

Pan Set-Out 140mm

Weight 22Kg Pan, 12Kg Cistern

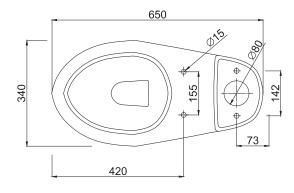
Flushing (Ltr) 4.3 Litres Full Flush 2.8 Litres Half Flush 3.1 Litres Average Flush

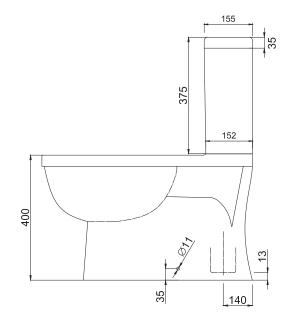
WELS Rating 4 Star

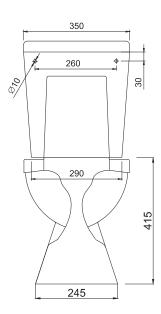
Australian Standards AS1172.1-2014 AS1172.2-2014

Warranty 10 Years Pan & Cistern, 2 years Seat, 3 Years Valves, 1 Year Push Buttons **Darmony**

PRODUCT DIMENSIONS







WELS RATING



AUSTRALIAN STANDARDS



DISCLAIMER

The installation of this toilet suite should be undertaken by a qualified and licensed plumber and in accordance with the National Plumbing Code AS/NZS 3500.2.2. Harmony sanitaryware products are designed to meet the appropriate Australian standards. Dimensions and set-outs contained are correct at the time of publication. However, neither the manufacturer nor the distributor takes responsibility for printing errors. The manufacturer and the distributor reserve the right to vary specifications or delete toilet suite models without prior notification. A failure to follow the installation instructions, or a failure to have the product installed by a licensed tradesperson, may void the product's warranty.